
## SELF-APPRAISAL REPORT

FOR

## RE-ASSESSMENT AND RE-ACCREDITATION

# Submitted to NAAC

Nagarbhavi, Bangalore - 560 072



## Ramakrishna Mission Sikshanamandira

An Autonomous Residential NCTE Recognized Post-Graduate College of Teacher Education (CTE) & Swami Vivekananda Multidisciplinary Research Centre for Educational Studies (SVMRCES) under the University of Calcutta

Phone: (033) 2654-6081/9281/1635 Fax: (033) 2654-4412 Email: rkmsmc@gmail.com, rkmsm@rediffmail.com

Website: www.rkmsm.org

Belur Math, Howrah-711202, West Bengal, India

## July, 2014 **Preface**

The Ramakrishna Mission Sikshanamandira, which is situated in the midst of peaceful and beautiful campus in the proximity of the sacred precincts of Belur Math in the district of Howrah, West Bengal at a distance of about one furlong to the west of the famous river Ganga and about two furlongs to the east of Grand Trunk Road, was founded in 1958 as the third Teachers' Training College in West Bengal for male students sponsored by the Govt. of West Bengal and affiliated to the University of Calcutta. The Government of India gave the institution the status of College of Teacher Education (CTE) and it was recognized by The National Council for Teacher Education (NCTE).

The guiding principle of our College is the ideal of education as enunciated by Swami Vivekananda, the inspirational and dynamic disciple of Sri Ramakrishna, with its emphasis on 'man-making and character-building assimilation of ideas' and 'the manifestation of the perfection already in man'. Swamiji envisioned a residential system of education where teachers and trainees would meet on a common platform of shared ethos and where education would be a joyous activity no less than a potent instrument of inner transformation.

If we are to point out the distinctive features of our College, we would certainly stress its completely residential character, its tranquil and soothing environs, the sustained level of its excellence in academic as well as extra- academic activities, the highly pleasing work culture prevailing here, and above all, the practical application of the idea of education as set forth by Swami Vivekananda. Furthermore, the infrastructure for co-curricular activities like cultural meets and competitions and games and sports—that we have access to is adequate and ideal by any standards and we put it to optimal use.

We are, of course, encouraged by the words of praise that the general public no less than academics of repute in the field of Teacher Education have always had for our College. Much as we value these words of appreciation, we felt that recognition should come our way in a more concrete manner – in the shape of well-considered appraisal and judgment by a duly constituted and distinguished academic body whose opinion would carry the weight of authority. We duly recognize the desirability and importance of such quality assurance.

There is another reason why we go in for re-assessment by NAAC after assessed and accredited by NAAC in 2007. Self- assessment is undoubtedly an important yardstick for an institution to measure its effectiveness and efficiency. The scheme of assessment and accreditation is expected to help institutions to carry out their strength, weakness, opportunity and challenges (SWOC) analysis and in making their programmes more effective towards the all-round development of the trainees and Scholars. Above all, the assessment and accreditation by NAAC is expected to act as an instrument for raising the quality of the Teacher Education system as a whole and help the institutions in using their physical and instructional infrastructure optimally and professionally. It is here that a distinguished body like NAAC whose credentials are beyond doubt, comes end. While it is important for us to know how we stand in our own lights, it is no less important to know our position vis-à-vis other institutions, where we stand out where our weaknesses lie. NAAC can shed a searchlight on these areas and enlighten us.

We conveyed our decision to be re-assessed to NAAC Headquarters in Bangalore through a letter of intent, which was accepted. The next was the formation of a NAAC Steering Committee (approved by the Teachers' Council), with the Principal as its Chairman and Dr. Abhijit Guha as its Coordinator, and Swami Divyagunananda as its Assistant Coordinator to facilitate co-ordination of collection, analysis of data relating to the various aspects of the functioning of our institution and organization of the facts and results into a well-integrated, logical and cohesive report. The formation of the Steering Committee was duly ratified by the Governing Body of the College at its next meeting. Then, to impress upon one and all associated with our college – its teaching and non-teaching staff – the need for assessment by NAAC in the context of the fast-changing education scenario of our country, a General Meeting was held, when the general outlines of the different items of the format supplied to us by NAAC were briefly dwelt upon and an all-out involvement of the teaching, nonteaching and administrative personnel was urged. To expedite the process of filling in of the criteria-wise inputs, the Steering Committee next formed several subcommittees involving all the members of the teaching staff and some members of the non-teaching staff. For the report to be full-proof, collection of data was of paramount importance. The Steering Committee, therefore, set about preparing a data bank which would include data from various sources like the library, personal information sheets of the teaching staff and office personnel, Department of Sports and Culture, all the individual Departments and the Alumni Association. After the necessary data had been collected, the different sub-committees were asked to fill in the criteria-wise inputs with the information from the general data bank prepared by the Steering Committee. This being done, the members of the Steering Committee sat together for days, discussing different aspects of the report to be prepared, analyzing collating the data gathered. Then a draft copy of the report was uploaded on the College Web-site on 22<sup>nd</sup> June, 2014. After a further session of threadbare deliberations on this draft copy, the final report was prepared and approved by the Steering Committee for submission to NAAC.

It is a matter of satisfaction that we could mobilize all the human resources available with us and that our entire personnel - teaching and non-teaching, the administration and even a few students threw their full weight into the job. In the following pages we have tried as best we could to identify our strengths as well as our weaknesses. NAAC will form its own judgment of the record before sending its Peer Team on a visit to our institution, to which we eagerly look forward. We have great pleasure in presenting this self-study report to the National Assessment and Accreditation Council.

## **CONTENTS**

Part I: I	nstituti	onal Data	Page No.
	A)	Profile of the Institution	1
	B)	Criterion-wise inputs	5 - 32
		Criterion I: Curricular Aspects	5
		Criterion II: Teaching-Learning and Evaluation	8
		Criterion III: Research, Consultancy and Extension	12
		Criterion IV: Infrastructure and Learning Resources	15
		Criterion V: Student Support and Progression	21
		Criterion VI: Governance and Leadership	26
		Criterion VII: Innovative Practices	31
Part II:	The Eva	aluative Report	
1.	Execu	tive Summary	33 - 80
2.	Criter	ion- Wise Analysis:	
		Criterion I: Curricular Aspects	38
	1.1	Curricular Design and Planning	38
	1.2	Academic Flexibility	52
	1.3	Feedback on Curriculum	66
	1.4	Curriculum Update	76
	1.5	Best Practices in curricular Aspects	78
	Addit	ional Information to be provided by Institutions opting for Re-	<b>5</b> 0
	accred	litation / Re-assessment	79
		Criterion II: Teaching-Learning and Evaluation	81 - 113
	2.1	Admission Process and Student Profile	81
	2.2	Catering to Diverse Needs	88
	2.3	Teaching-Learning Process	94
	2.4	Teacher Quality	102
	2.5	Evaluation Process and Reforms	106
	2.6	Best Practices in Teaching -Learning and Evaluation Process	111
		ional Information to be provided by Institutions opting for Relitation / Re-assessment	112

## **CONTENTS**


	Criterion III: Research, Consultancy and Extension	114 - 156
3.1	Promotion of Research	114
3.2	Research and Publication Output	121
3.3	Consultancy	140
3.4	Extension Activités	143
3.5	Collaborations	149
3.6	Best Practices in Research, Consultancy and Extension	154
Add	itional Information to be provided by Institutions opting for	157
Re-a	ccreditation / Re-assessment	156
	Criterion IV: Infrastructure and Learning Resources	157 - 196
4.1	Physical Facilities	157
4.2	Maintenance of Infrastructure	177
4.3	Library as a Learning Resource	180
4.4	ICT as Learning Resource	185
4.5	Other Facilities	190
4.6	Best Practices in Infrastructure and Learning Resources	195
	Criterion V: Student Support and Progression	197 - 218
5.1	Student Progression	197
5.2	Student Support	203
5.3	Student Activities	210
5.4	Best Practices in Student Support and Progression	215
	litional Information to be provided by Institutions opting for accreditation / Re-assessment	216
	Criterion VI: Governance and Leadership	219 - 260
6.1	Institutional Vision and Leadership	219
6.2	Organizational Arrangements	226
6.3	Strategy Development and Deployment	238
6.4	Human Resource Management	241
6.5	Financial Management and Resource Mobilization	251

## **CONTENTS**

	6. 6 Best practices in Governance and Leadership	258
	Criterion VII: Innovative Practices	261 - 278
	7. 1 Internal Quality Assurance System	261
	7.2 Inclusive Practices	266
	7. 3 Stakeholder Relationships	271
	Additional Information to be provided by Institutions opting for	273
	Re-accreditation	
3.	Mapping of Academic Activities of the Institution	279 - 80
4.	Declaration by the Head of the Institution	281

## **ANNEXURES**

1.	Annexure-1: A brief scenario of Teacher Education in West  Bengal	282
2.	Annexure-2: Institutional academic calendar and time table	284
3.	Annexure-3: Copies of the syllabi. (B. Ed., M. Ed., M. Phil., Ph. D. Course Work & PGDIGC)	286
4.	Annexure-4: Sample of student feedback on curriculum and faculty	412
5.	Annexure-5: Sample of Performance Appraisal Report of the Faculty Member.	414
6.	Annexure-6: Audited income and expenditure statement for the financial year: 2013-14	418
7.	Annexure-7: A copy of the latest recognition order issued by NCTE & the University of Calcutta	444
8.	Annexure-8: Sample of feedback on Practice Teaching by Teacher Educator, Peers and Teachers' of Practice Teaching school.	451
9.	Annexure-9: Last Draft Report on Institutional Assessment and Accreditation by NAAC in 2007.	455



An Aerial View of Ramakrishna Mission Sikshanamandira, Belur Math, Howrah – 711 202



An Aerial View of Ramakrishna Mission Sikshanamandira, Belur Math, Howrah – 711 202

## PART-1

## THE INSTITUTIONAL DATA



#### Ramakrishna Mission Sikshanamandira

An Autonomous Residential NCTE Recognized Post-Graduate College of Teacher Education (CTE) & Swami Vivekananda Multidisciplinary Research Centre for Educational Studies (SVMRCES) under the University of Calcutta Phone: (033) 2654-6081/9281/1635 Fax: (033) 2654-4412

Email: rkmsmc@gmail.com, rkmsm@rediffmail.com

Website: www.rkmsm.org

Belur Math, Howrah-711202, West Bengal, India

#### A. Profile of the Institution

- 1. Name and address of the institution: **RAMAKRISHNA MISSION SIKSHANAMANDIRA**, **BELUR MATH**, **HOWRAH 711 202. WEST BENGAL**.
- 2. Website URL: www.rkmsm.org
- 3. For communication:

#### Office

Name	Telephone Number with STD Code	Fax No	E-Mail Address
Swami	09432378986	033 2654-	swamitattwasarananda@
Tattwasarananda		4412	gmail.com
(Principal)			
Dr. Abhijit Guha	09433159125	033 2654-	abhi.guha68@gmail.com
(NAAC Coordinator)		4412	
Swami	09748580334	033 2654-	divyagunananda@gmail.
Divyagunananda		4412	com
(NAAC Assistant			
Coordinator)			

#### Residence

Name	Telephone	Mobile Number
	Number with	
	STD Code	
Swami Tattwasarananda (Principal)	033 2654-6081	09432378986
Dr. Abhijit Guha	033 2654-6081	09433159125
(NAAC Coordinator)		
Swami Divyagunananda (NAAC	033 2654-1635	09748580334
Assistant Coordinator)		

4. Loca	tion of the	Institution:					
Urbaı	n	Semi-urban	Rural	Tribal			
Any o	other (Spe	cify and indica	te)				
5. Can	npus area	in acres:		1.2 a	acres		
6. Is it a	recognize	ed minority ins	stitution?	Yes		No	$\sqrt{}$
7. Date	of establi	shment of the	institution:				
	Month &	Year					
	MM	YYYY					
	08	1958					
8. Univ	versity/Bo	oard to which t	he institutio	n is affiliat	ed:		
	The Un	iversity of Cal	cutta, West	Bengal			
9. Deta		C recognition u n & Year	nder section	s 2(f) and 1	 12(B) of the	e UGC A	Act.
2.0	MI	M Y	YYYY				
2f	June, 24	4	1975				
Moi	nth & Yea	r					
	M	M Y	YYYY				
12B	June, 24	1	1975				
10 Tyr	e of Instit	ution:					
<i>J</i> <b>1</b>	By funding		i. Govern	ment			
			ii. Grant-ii	n-aid			
			iii. Constit	tuent			
			iv. Self-fin	anced			
			v. Any of	her (Speci	fy and ind	icate)	

b.	By Gender	i	. Only for Men	$\sqrt{}$
	J		i. Only for Women	
			ii. Co-education	
c.	By Nature	i	. University Dept.	
		i	i. IASE	
		i	ii. Autonomous College	$\sqrt{}$
		i	v. Affiliated College	$\sqrt{}$
		V	v. Constituent College	
		V	vi. Dept. of Education of Composite	
			College	
		V	rii. CTE	
		V	iii. Any other (specify and indicate)	$\sqrt{}$
			Research Centre recognized by C.U	•
11.	Does the Univ	ersity / State Edu No	acation Act have provision for autonon	ny?
	If yes, has the	institution applie	ed for autonomy?	
	Yes 🗸	No		

12. Details of Teacher Education programmes offered by the institution:

S1.	Level	Programme/	Entry	Nature of	Duration	Medium of
No.		Course	Qualificati	Award		instruction
			on			
				Certificate		
i.	Pre-primary			Diploma		
				Degree		

				Certificate		
ii.	Primary/ Elementary	D.El.Ed.(O DL), A Study Centre of WBPBE	10+2 (H.S.)	Diploma	01 Year	Bengali/English
				Degree		
				Certificate		
				Diploma		
		B.Ed.	Graduation	Degree	01 Year	Bengali/English
iii.	Secondary/ Sr. secondary	B.Ed. (ODL), A Study Centre of NSOU	Graduation	Degree	02 Year	Bengali/English
	Post	Guidance & Counseling	Graduation	Diploma	01 Year	Bengali/English
iv.	Graduate	M.Ed.	Masters & B.Ed.	Degree	01 Year	Bengali/English
v.	Other (specify)	CTE (In- Service training, Sponsored by MHRD)	In-service teaching for Govt., Govt. aided & Govt. sponsore d school teacher	Certificate	01 week (for each method subject)	Bengali/English
				Diploma		
		M.Phil in Education	M.A. in Education/M.Ed.	Degree	02 Years	English/Bengali
		Ph.D.	As per UGC Norms	Degree		English

## 13. Give details of NCTE recognition (for each programme mentioned in Q.12 above)

Level	Programme	Order No. & Date	Valid up-to	Sanctione d Intake
Pre-primary				
Primary/Elementar y				

Secondary/ Sr.secondary	B.Ed.	ERC/7-35(ER- 35.4.1)/2003/1047 of June 3, 2003	Permanent recognitio n	150
Post Graduate	M.Ed.	ERC/7- 88.6(1).14/2008/12811 of August 30, 2008	Next Inspection	35
Other (specify)				

(Additional rows may be inserted as per requirement)

### **B.** Criterion-wise inputs

#### **Criterion I: Curricular Aspects**

1.	Does the Institution have a stated Vision	Ye	s	√	No	D	
	Mission	Ye	s	√	No	o l	
	Values	Ye	s	√	No	o	
	Objectives	Ye	s	√	No	o	
2.	a) Does the institution offer self-financed programme	(s)?[	Yes	5	<b>√</b>	No	
	If yes,						
	a) How many programmes?				01		
	b) Fee charged per programme			Rs	<b>.</b> 7,0	00/-	
					Ye		

- 3. Are there programmes with semester system
- 4. Is the institution representing/participating in the curriculum development/ revision processes of the regulatory bodies?



If yes, how many faculties are on the various curriculum development/vision committees/boards of universities/regulating authority?



5. Number of methods/elective options (programme wise)

B.Ed.


M.Ed. (Full Time)

13 Methods/ 06 Elective
08 Elective Options

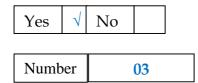
Any other (specify and indicate) **Education** 

22 Research areas in M.Phil. in


6. Are there Programmes offered in modular form



7. Are there Programmes where assessment of teachers by the students has been introduced



8. Are there Programmes with faculty exchange/visiting faculty



	the				
	Heads of practice teaching schools	Yes	<b>√</b>	No	
	Academic peers	Yes	√	No	
	• Alumni	Yes		No	
	• Students	Yes		No	
	• Employers	Yes	1	No	
10.	How long does it take for the institution to introduce a within the existing system?	new p	rog	ramme	!
	As and when required by BoS, Ac, IQAC and above College	e all th	ne C	GB of th	ne
11.	Has the institution introduced any new courses in to during the last three years?  Yes √ No Number 02	eacher	edı	acation	L
12.	Are there courses in which major syllabus revision was last five years?  Yes √ No  Number 02	done	dur	ing the	
13.	Does the institution develop and deploy action pla	ans for	r ef	fective	<b>:</b>
	implementation of the curriculum?  Yes				
14.	Does the institution encourage the faculty to prepare cou	rse out	line	es?	
	Yes √ No				

9. Is there any mechanism to obtain feedback on the curricular aspects from

### **Criterion II: Teaching-Learning and Evaluation**

1.	How are	students selected for admission into various courses	?
	a)	tion $\sqrt{}$	
	b)	· · · · · · · · · · · · · · · · · · ·	
		University/Government	
	c)	Through an interview	
	ď	Entrance test and interview	$\sqrt{}$
	e)	Merit at the qualifying examination	$\sqrt{}$
	f)	Any other (specify and indicate)	
		(If more than one method is followed, kindly specify the w	eightages)
2.	Furnish t	he following information (for the previous academic	year-2012-
	a)	Date of start of the academic year	01/07/2012
	b)	Date of last admission	21/07/2012
	c)	Date of closing of the academic year	30/06/2013
	d)	Total teaching days	220
	e) '	Total working days	240

3. Total number of students admitted

Programme	Number of students			F	Reserved		Open		
	M	F	Total	M	F	Total	M	F	Total
D.Ed.									
B.Ed.	150	-	150	48	-	48	102	-	102
M.Ed. (Full Time)	35	-	35	11	-	11	24	-	24
M.Phil.	12	-	12	05	-	05	07	-	07

	M.Ed. (Full	35	-	35	11	-	11	24	-	24
	Time)									
	M.Phil.	12	-	12	05	-	05	07	-	07
1 Λ.	re there any ove	rcoac	studor	v+a2						
4. A.	re there arry ove	15005	studei	115:			Yes √	No	)	
If	yes, how many	?					01	1		0
										8

5.	What is the 'unit cost' of teacher education programme? (Unit cost = total						
	annual recurring expenditure divided by the number of students/ trainees						
	enrolled).	Rs.11590/-					
	a) Unit cost excluding salary component						
	b) Unit cost including salary component	Rs.73,400/-					

6. Highest and Lowest percentage of marks at the qualifying examination considered for admission during the previous academic session:

	C	)pen	Reserved			
Programmes	Highest	Lowest	Highest	Lowest		
	(%)	(%)	(%)	(%)		
D.Ed.						
B.Ed.	83.64%	66.14%	60%	45%		
M.Ed. (Full Time)	76.23%	61.23%	60%	50%		

7.		provision to ne (after adr	O	nts' knowledge and skills for the
	Yes	$\bigvee$	No	
8.	Does the i	nstitution d	evelop its academ	nic calendar?
	Yes	$\sqrt{}$	No	

9. Time allotted (in percentage)

Programmes	Theory	Practice Teaching	Practicum
B.Ed.	42.5%	10%	47.5%
M.Ed. (Full Time)	50%	5%	45%

M.Phil.	48%	-	<b>52</b> %
PGDGC	45%	-	55%

10	Pre-	practice	teach	ino at	the	instit	ution
10.	116-	practice	teacr	mig ai	uic	1115111	uuon

a) 1	Number	of pre-	practice	teaching	days
------	--------	---------	----------	----------	------

0 8

b) Minimum number of pre-practice teaching lessons given by each student

1 2

#### 11. Practice Teaching at School

a) Number of schools identified for practice teaching

0 6

b) Total number of practice teaching days

4 0

c) Minimum number of practice teaching lessons given by each student

8 0

12. How many lessons are given by the student teachers in simulation and prepractice teaching in classroom situations?

No. of Lessons In simulation

8

No. of Lessons Pre-practice teaching

4

13. Is the scheme of evaluation made known to students at the beginning of the academic session?

Yes

 $\sqrt{\phantom{a}}$ 

No

14. Does the institution provide for continuous evaluation?

Yes

 $\sqrt{}$ 

No

15. Weightage (in percentage) given to internal and external evaluation

Programmes	Internal	External
B.Ed.	50.35%	49.65%

M.Ed. (Full Time)	57.70%	42.30%
M.Phil.	42.5%	<b>57.5</b> %

#### 16. Examinations

a) Number of sessional tests held for each paper

0 1

b) Number of assignments for each paper

17. Access to ICT (Information and Communication Technology) and technology.

	Yes	No
Computers	٧	
Intranet	$\sqrt{}$	
Internet	$\sqrt{}$	
Software / courseware (CDs)	$\sqrt{}$	
Audio resources	<b>√</b>	
Video resources	$\sqrt{}$	
Teaching Aids and other related materials	√	
Projectors	√	
Document Camera	<b>√</b>	
Interactive Smart-board	√	

18. Are there courses with ICT enabled teaching-learning process?

Yes		No	
-----	--	----	--

Number 05
-----------

19. Does the institution offer computer science as a subject?

Yes		No	
1 00	'	1 10	

	If yes, is it offered as a compulsory or optional paper?				
	Compulsory $\sqrt{}$ Optional $\sqrt{}$				
Criterion III: Research, Consultancy and Extension					
1.	Number of te	eachers with Ph. D  0 8 40%	and their percentag	ge to the total faculty	
2.	Yes   \(	No	ng research projects		
Fun	ding agency	Amount (Rs)	Duration (years)	Collaboration, if any	
U	GC-MRP	1,45,000/-	2 yrs.		
U	GC-MRP	1,15,000/-	2 yrs.		
<ul> <li>(Additional rows/columns may be inserted as per the requirement)</li> <li>3. Number of completed research projects during last three years.</li> </ul>					
4.			ivate its teachers tresponse and X for	to take up research in negative response)	
0	O Teachers are given study leave				
0	O Teachers are provided with seed money				
0	O Adjustment in teaching schedule				
0	O Adjustment in teaching schedule O Providing secretarial support and other facilities				
0					
0	Enhanced Lib	rary Access		✓	
5.	Does the insti	itution provide fin	ancial support to re	search scholars?	

	Yes No			
6.	Number of research degrees awarded durin	g the last	5 years.	
	a. Ph.D.			
	b. M.Phil. 11			
7.	Does the institution support student research	ch projects	(UG & 1	PG)?
	Yes √ No			
8.	Details of the Publications by the faculty (L	ast five ye	ars)	
		Yes	No	Number
	International journals	✓		
	National journals - referred papers	✓		
	Non referred papers			
	Academic articles in reputed magazines/news papers	✓		
	Books	✓		
	Any other (specify and indicate)	<b>✓</b>		
9.	Are there awards, recognition, patents etc. r	eceived by	y the fac	ulty?
	Yes V No Number	7		
10. Number of papers presented by the faculty and students (during last five				
	years): Faculty	Stud	ents	
	National seminars 19	10	)9	
	International seminars 81	10	00	
	Any other academic forum			

11. What types of instructional materials have been developed by the institution?

(Mark `✓' for yes and `X' for No.)
Self-instructional materials
Print materials
Non-print materials (e.g. Teaching Aids/audio-visual, multimedia, etc.) Digitalized (Computer aided instructional materials) Question bank Any other (specify and indicate)
12. Does the institution have a designated person for extension activities?
Yes No
If yes, indicate the nature of the post.
Full-time   √ Part-time Additional charge ✓
13. Are there NSS and NCC programmes in the institution?
Yes No
14. Are there any other outreach programmes provided by the institution?
Yes No
15. Number of other curricular/co-curricular meets organized by other academic agencies/NGOs on Campus
03
16. Does the institution provide consultancy services?
Yes No
In case of paid consultancy what is the net amount generated during last three years.
Rs. 6, 00 000/-

17. Does the institution have networking/linkage with other institutions/ organizations?

Local level	Yes
State level	Yes
National level	Yes
International level	Yes

#### **Criterion IV: Infrastructure and Learning Resources**

1. Built-up Area (in sq. mts.)

2. Are the following laboratories been established as per NCTE Norms?

a)	Methods lab	Yes 🗸	No
b)	Psychology lab	Yes 🗸	No
c)	Science Lab(s)	Yes 🗸	No
d)	Education Technology lab	Yes 🗸	No
e)	Computer lab	Yes 🗸	No
1)	Workshop for preparing teaching aids	Yes 🗸	No

3. How many Computer terminals are available with the institution?

90

4. What is the Budget allotted for computers (purchase and maintenance) during the previous academic year?

₹ 220000/-

6.	What is the Amount spent on maintenance ar	nd upg	gradiı	ng of	labora	atory
	facilities during the previous academic year?	₹	11,8	7,193/	<b>'-</b>	
7.	What is the Budget allocated for campus expar for the current academic session/financial year ₹ 4,08,000/-	-	ouildi	ing) a	nd up	keep
8.	Has the institution developed computer-aided	learnii	ng pa	ckage	es?	
	Yes Vo					
9.	Total number of posts sanctioned	Open	Ι	Reserv	red	
		M	F	M	F	
Tea	nching	16	_	04	_	
No	n-teaching (college)	12	-	11	-	
No	n-teaching (Hostel)  M  7	F N	Л 4	F -		
10.	Total number of posts vacant	Open		Reserv		
	Toodhing	M	F	M	F	
	Teaching Non-teaching	01	-	04		
	Non-teaching	02		01		
11.	a. Number of regular and permanent teachers	Open	Rese	rved	(Geno	der-
	wise)	M	F	M	F	7
Ass	sistant professor	08	-	03	-	
	•	M	F	M	F	7
	Readers	04	-	-	-	
		M	F	M	F	
	Professors	S	-	-		
b. N	Number of temporary/ad-hoc/part-time teacher	rs (Ger Open		wise) Reserv	red	

Ad-hoc

M	F	M	F
03	-	-	-

Part-time

M	F	M	F
01	1	01	ı

Guest lecturer

M	F	M	F
03		-	_

c. Number of teachers from

Same state

**19** 

Other states

01

12. Teacher student ratio (program-wise)

Programme	Teacher student ratio
B.Ed.	15:1
M.Ed. (Full Time)	7:1

13. a. Non-teaching staff

Permanent

Open		Rese	rved
M	F	M	F
21	-	05	-

Temporary

M	F	M	F
03	ı	02	1

b. Technical Assistants

Permanent

M	F	M	F
02	-	01	-

Temporary

M	F	M	F
1	-	-	_

14. Ratio of Teaching – non-teaching staff

3:5

\_

15. Amount spent on the salaries of teaching academic session (% of total expenditure)	faculty during the	previous
31.68%		
16. Is there an advisory committee for the librar  Yes No	y? ]	
17. Working hours of the Library		
On working days	10.30am to 5.00 p.m	
On holidays	11am to 4p.m	
During examinations		
18. Does the library have an Open access facility	7	
Yes V No		
Partially in Research Center Library		
19. Total collection of the following in the librar	y	
a. Books	25900	
- Textbooks	3,500	
- Reference books	2000	
b. Magazines	7	
e. Journals subscribed		
- Indian journals	6	
- Foreign journals	9	
f. Peer reviewed journals	5	
g. Back volumes of journals	Many	
Since the College is registered with INFLIE	NET it has access to	many
more journals online		
h. E-information resources		
- Online journals/e-journals	8	
	110	18

- CDs/ DVDs	
- Databases	3
- Video Cassettes	0
- Audio Cassettes	150
20. Mention the	
Total carpet area of the Library (in sq. mts.	400sqm t
	,
Seating capacity of the Reading room	100
21. Status of automation of Library	
Yet to intimate	
Partially automated	
Fully automated	$\sqrt{}$
22. Which of the following services/facilities are	provided in the library?
Circulation	$\sqrt{}$
Clipping	$\sqrt{}$
Bibliographic compilation	$\sqrt{}$
Reference	$\sqrt{}$
Information display and notification	$\sqrt{}$
Book Bank	$\sqrt{}$
Photocopying	$\sqrt{}$
Computer and Printer	$\sqrt{}$
Internet	$\sqrt{}$
Online access facility	$\sqrt{}$

4.38%

Inter-library borrowing	$\sqrt{}$	
Power back up  User orientation / information literacy	√	
Any other (pleases Specify and indicate)		
23. Are students allowed to retain books for examination	ations?	
Yes √ No		
24. Furnish information on the following		
Average number of books issued/returned per d	lay	12
Maximum number of days books are permitted t	to be retained	
by students	1 month	
by faculty	12 months	
Maximum number of books permitted for issue		
for students	,	5
for faculty		As required
Average number of users who visited/consulted	per month	120
Ratio of library books (excluding textbooks and l	oook bank	
facility) to the number of students enrolled		93:1
25. What is the percentage of library budget in relation	on to total bu	dget of the

26. Provide the number of books/ journals/ periodicals that have been added to the library during the last three years and their cost.

	2011-12		201	2012-13		13-14
	Number	Total cost (in Rs.)	Number	Total cost (in Rs.)	Number	Total cost (in Rs.)
Text books	528	12434/-	689	444839/-	618	348032/-
Other books						
Journals/ Periodicals	13	83065/-	15	95882/-	16	155696/-
Any others specify and indicate						

#### **Criterion V: Student Support and Progression**

1. Programme wise "dropout rate" for the last three batches

Programmes	2010-11	2011-12	2012-13
B.Ed.	5	1	2
M.Ed. (Full Time)	0	0	2

2. Does the Institution have the tutor-ward/or any similar mentoring syste  $Y_{es}$   $\sqrt{N_0}$ 

If yes, how many students are under the care of a mentor/tutor?

10/15

3. Does the institution offer Remedial instruction?

Yes	<b>√</b>	No	
-----	----------	----	--

4. Does the institution offer Bridge courses?

Yes √	No
-------	----

#### In collaboration with WBBPE.

5. Examination Results during past three years (provide year wise data)

		B.Ed.			M.Ed.		M. Phil
Academic Years	2010-11	2011-	2012-	2010-	2011-	2012-	2013-
Pass percentage	99.31%	100%	100%	100%	100%	100%	100%
Number of first classes	144	149	148	35	35	33	11
Number of distinctions	3	3	3	3	3	3	-
Exemplary performances (Gold Medal and university ranks)	1	1	1	1	1	1	01

6. Number of students who have passed competitive examinations during the last three years (provide year wise data)

Year	NET/SET/ SLET	GATE	M.Phil.	Ph.D.	Publication(s)	Passed competitive examinations
2010-11	40	3	7	1	52	72
2011-12	37	5	8	2	50	67
2012-13	35	4	6	3	45	55
2013-14	39	7	4	2	62	32

7. Mention the number of students who have received financial aid during the past three years.

Financial	201	1-12	201	213	2013-14		
Aid	B.Ed.	M.Ed.	B.Ed.	M.Ed.	B.Ed.	M.Ed.	
Merit	36	19	28	9	25	10	
Scholarship							
Merit-cum-							
means							
scholarship							
Fee							
concession							
Any other							
specify and			UGC				
indicate			availe	availed by 4 M.Phil. Scholars			
Total	5	55	41		39		
number of							
students							

8.	Is there	e a I	Health	Cent	re available in the campus of the institution?
	Yes	1	No		

9. Does the institution provide Residential accommodation for:

Faculty	Yes		No	
Non-teaching staff	Yes	<b>V</b>	No	

10. Does the institution provide Hostel facility for its students?

_	oes tric	- 11100	itatio	II PIOV	ide i iostei ideility	101	to bradelli
	Yes	<b>√</b>	No				

If yes, number of students residing in hostels

Men 197
Women -

11. Does the institution provide indoor and outdoor sports facilities?

Sports fields	Yes	 No	
Indoor sports facilities	Yes	 No	
	Yes	 No	

#### Gymnasium

12. Availability of rest rooms for Women

Yes	<b>V</b>	No	
-----	----------	----	--

13. Availability of rest rooms for men

Yes	1	No	
-----	---	----	--

14. Is there transport facility available?

Yes		No	
-----	--	----	--

15. Does the Institution obtain feedback from students on their campus experience?

Yes √	No	
-------	----	--

16. Give information on the Cultural Events (Last year data) in which the institution participated/organized.

	Organized			Pa	articipate	ed
	Yes				No	Number
Inter-collegiate	٧		1	٧		1
Inter-university						
National						
Any other (specify and indicate)						

(Excluding college day celebration)

17. Give details of the participation of students during the past year at the university, state, regional, national and international sports meets.

	Participation of students (Numbers)	Outcome (Medal achievers)
State	1	-
Regional	-	-
National	-	-

ſ	International						
8.	Does the institution	have ar	active A	Alumni	Associat	ion?	
	Yes √ No						
	TC : (1	- ( ( - 1-	1: -1				
	If yes, give the year	of estab	iisnmeni				
	2006 to be read	with 201	4				
9.	Does the institution	have a S	 Student 1	Associa	tion/Co	uncil?	
	Yes	No					
n	Does the institution	rogular	ly nublic	h a coll	ogo mag	azina?	
.0.	Does the institution	regular	ly publis			azme:	
	Yes   √	No					
1	Does the institution	nuhlish	its unda	ited pro	spectus	annually	?
1.		рионзп	ns apac	rica pro		ariiraariy	•
				II			
2.	Yes   √  Give the details on t	No the prog	ression c	of the st	udents to	o employ	ment/fur
22.	Yes   √  Give the details on t study (Give percent	the prog		e years	udents to		ment/fur 12-13
2.	Give the details on t	the prograge) for	last thre	e years  201		201	
22.	Give the details on t	the prog tage) for <b>20</b> 1	last thre 10-11 %)	e years  201	1-12	201	12-13
2.	Give the details on t	the prog tage) for <b>20</b> 1	last thre 10-11 %)	e years  201	1 <b>1-12</b> %)	200	12-13 %)
2.	Give the details on t study (Give percent	the prograge) for 201	last thre 10-11 %) M.Ed.	e years  201 ( B.Ed.	1-12 %) M.Ed.	201 ( B.Ed.	12-13 %) M.Ed.
22.	Give the details on to study (Give percent)  Higher studies	the prograge) for 201 (B.Ed. 30%	last thre 10-11 %) M.Ed. 25%	201 ( B.Ed. 32%	M.Ed.	201 ( B.Ed. 35%	12-13 %) M.Ed. 35%
22.	Give the details on t study (Give percent	the prograge) for 201	last thre 10-11 %) M.Ed.	e years  201 ( B.Ed.	1-12 %) M.Ed.	201 ( B.Ed.	12-13 %) M.Ed.
2.	Give the details on to study (Give percent)  Higher studies  Employment (Total)	the prograge) for 201 (B.Ed. 30%	last thre 10-11 %) M.Ed. 25%	201 ( B.Ed. 32%	M.Ed.	201 ( B.Ed. 35%	12-13 %) M.Ed. 35%
2.	Give the details on to study (Give percent)  Higher studies  Employment	the prograge) for 201 ( B.Ed. 30% 85%	last thre 10-11 %) M.Ed. 25% 100%	201 ( B.Ed. 32% 63%	11-12 %) M.Ed. 27% 100%	201 ( B.Ed. 35% 65%	12-13 %) M.Ed. 35% 100%
2.	Give the details on to study (Give percent)  Higher studies  Employment (Total)	the prograge) for 201 (B.Ed. 30%	last thre 10-11 %) M.Ed. 25%	e years  201 ( B.Ed. 32%	M.Ed. 27%	201 ( B.Ed. 35%	12-13 %) M.Ed. 35%
22.	Give the details on to study (Give percent)  Higher studies  Employment (Total)  Teaching	the prograge) for 201 ( B.Ed. 30% 85%	last thre 10-11 %) M.Ed. 25% 100%	201 ( B.Ed. 32% 63%	11-12 %) M.Ed. 27% 100%	201 ( B.Ed. 35% 65%	12-13 %) M.Ed. 35% 100%
	Give the details on to study (Give percent)  Higher studies  Employment (Total)  Teaching  Non-teaching	the prograge) for 201 (B.Ed. 30% 85% 15%	last thre 10-11 %) M.Ed. 25% 100% 5%	e years  201 ( B.Ed. 32%  63%  80%  20%	11-12 %) M.Ed. 27% 100%	201 ( B.Ed. 35% 65%	12-13 %) M.Ed. 35% 100%
	Give the details on to study (Give percent)  Higher studies  Employment (Total)  Teaching	the prograge) for 201 (B.Ed. 30% 85% 15%	last thre 10-11 %) M.Ed. 25% 100% 5%	e years  201 ( B.Ed. 32%  63%  80%  20%	11-12 %) M.Ed. 27% 100%	201 ( B.Ed. 35% 65%	12-13 %) M.Ed. 35% 100%

If yes, how many students were employed through placement cell during the past three years?

Course	Number of students
B.Ed.	90
M.Ed.	103

24.	Does	the	institution	provide	the	following	guidance	and	counseling
	servic	es to	students?					Yes	No
		•	Academic §	guidance	and	Counseling	$\sqrt{}$		
		•	Personal Co	ounseling					
		•	Career Cou	nseling			,		
							$\sqrt{}$		

#### Criterion VI: Governance and Leadership

1.	Does the institution have a functional Internal Quality Assurance Cell
	(IQAC) or any other similar body/committee

2. Frequency of meetings of Academic and Administrative Bodies: (2013-14)

Board of Studies (BoS)	7
Academic Council	6
M.Phil Committee	3
Research Ph.D committee	1
Finance committee	2
Teachers council	3
IQAC	2
Hostel committee	2
P.F committee	5
Building committee	1

			_
	orning Rody	1 2	
GU	armig body	4	

3. What are the Welfare Schemes available for the teaching and non-teaching staff of the institution?  $Y_{es} \sqrt{N_0}$ 

Loan facility

Medical assistance

Insurance/P.F/G.P.F

Other (specify and indicate)

Yes	<b>√</b>	No	
Yes		No	
Yes		No	

4. Number of career development programmes made available for non-teaching staff during the last three years

0	0	7

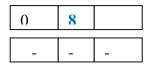
- 5. Furnish the following details for the past three years
  - a. Number of teachers who have availed the Faculty Improvement Program of the UGC/NCTE or any other recognized organisation

**10** 

b. Number of teachers who were sponsored for professional development programmes by the institution

National

International



c. Number of faculty development programmes organized by the Institution:

0 0 2

d. Number of Seminars/ workshops/symposia on curricular development,

Teaching- learning, Assessment, etc. organized by the institution  $\begin{bmatrix} 0 & \mathbf{2} & \mathbf{1} \end{bmatrix}$ 

e. Research development programmes attended by the faculty

0	0	5

f. Invited/endowment lectures at the institution

0	1	5
U	1	3

Any	other a	area (s	specify	the pro	gramme	e and	indicate)

6. How does the institution monitor the performance of the teaching and non-teaching staff?

a. Self-appraisal	

b. Student assessment of faculty performance

c. Expert assessment of faculty performance

d. Combination of one or more of the above

e. Any other (specify and indicate)

Yes	<b>V</b>	No	
Yes	<b>√</b>	No	
Yes	<b>√</b>	No	
Yes	<b>√</b>	No	
Yes		No	

7. Are the faculty assigned additional administrative work?

Yes	<b>√</b>	No	

If yes, give the number of hours spent by the faculty per week

10 Hours

8. Provide the income received under various heads of the account by the institution for previous academic session

Grant-in-aid	27853559/-
Fees	23,88,196/-
Donation	NIL
Self-funded courses	NIL
Any other (Specify and indicate)	NIL

9. Expenditure statement (for last two years)

	2011-12	2012-13
Total sanctioned Budget	1,34,30,000/-	1,24,75000/-
% spent on the salary of faculty	17.96	22.46

% spent on the salary of non-teaching	13.06	13.57
employees		
% spent on books and journals	2.11	0.95
% spent on developmental activities (expansion	4.82	43.81
of building)		
% spent on telephone, electricity and water	1.67	2.30
% spent on maintenance of building, sports	1.35	2.66
facilities, hostels, residential complex and		
student amenities, etc.		
% spent on maintenance of equipment, teaching	1.77	1.02
aids, contingency etc.		
% spent on research and scholarship (seminars,	5.23	0.73
conferences, faculty development programs,		
faculty		
exchange, etc.)		
% spent on travel	0.835	1.75
Any other (specify and indicate)		
Total expenditure incurred	1,53,57,827/-	1,11,33,938/-

10. Specify the institutions surplus/deficit budget during the last three years? (specify the amount in the applicable boxes given below)

	Surplus in Rs.	Deficit in Rs.
2011-12	50,000/-	
2012-13	1,00,000/-	
2013-14	2,50,000/-	

11. Is there an internal financial audit mechanism?

Yes √ No

12. Is there an external financial audit mechanism?

Yes √ No

13. ICT/Technology supported activities/units of the institution:

Administration

Yes 

No

Yes 

No

Yes 

No

Yes 

No

Yes 

No

	Student Records					
	Career Counselli	ng	Yes	<b>√</b>	No	
	Aptitude Testing	5	Yes	√	No	
	Examinations/E	valuation/	Yes	√	No	
	Assessment		Yes	√	No	
	Any other (specify and	indicate)	Yes		No	
14.	Does the institution have an effic	ient internal c	o-coor	dinati	ing and	d
	monitoring mechanism?					
	Yes √ No					
15.	Does the institution have an inbu	ilt mechanisn	n to che	eck th	e worl	k
	efficiency of the non-teaching staff?					
	Yes √ No					
16.	Are all the decisions taken by the	ne institution	during	the	last th	ree yea
	approved by a competent author	ity?				
	Yes √ No					
7.	7. Does the institution have the freedom and the resources to appoint and					
	pay temporary/ ad hoc / guest to	eaching staff?				
	Yes √ No					
8.	Is a grievance redressal mechanis	sm in vogue ir	n the in	stitut	ion?	
	a) For teachers	$\sqrt{}$				
	b) For students	$\sqrt{}$				
	c) For non - teaching staff	$\sqrt{}$				
19.	Are there any on-going legal disputes pertaining to the institution?					
	Yes No					

20.	Has the institution adopted any mechanism/process for internal academic audit/quality checks?					cademic		
		Yes	√ No					
21.		tegic	nstitution sensitised planning, teamwork		U	-		
		Ye	s √ No					
Criterion VII: Innovative Practices								
	1. Does the institution has an established Internal Quality Assurance Mechanisms?							
			Yes √	No				
2.	2. Do students participate in the Quality Enhancement of the Institution?							
	Yes √ No							
	3. What is the percentage of the following student categories in the institution?							
			Category	Men	%	Women	%	
		a	SC	47	31.33		1	
		b	ST	10	6.66			
		С	OBC	23	15.33			
		d	Physically challenged	4	2.66			
		e	General Category	66	44.00			
		f	Rural	111	74			
		g	Urban	39	26			
		h	Any other (specify)					
4.	W	hat i	s the percentage of the	staff in the	following	g category?		
			Category	Teaching staff	%	Non- teaching staff	%	

a	SC	2	10	4	14.70
b	ST	0	0	1	2.94
С	OBC	2	10	2	5.88
d	Women	-	-	-	
e	Physically	-	-	1	2.9
	challenged				
f	General Category	16	80	23	67.64
g	Any other				
	(specify)				

5. What is the percentage incremental academic growth of the students for the last two batches?

Category	At Admission	1	On completion of the course		
	B.Ed.	M.Ed.	B.Ed.	M.Ed.	
SC	20%	22%	30%	35%	
ST	8%	4%	11%	6%	
OBC	10%	11%	15%	16%	
Physically	3%	2%	5%	4%	
challenged					
General	35%	40%	60%	70%	
Category					
Rural	40%	42%	70%	75%	
Urban	42%	45%	72%	79%	
Any other					
(specify)					